

DISCLAIMER

The SPPICAV owns real estate physical assets, directly and/or indirectly, requiring timescales for sale that will depend upon the state of the property market. If you submit a redemption request for your Shares, you may not receive payment until the end of a period of seven business days from the Redemption Clearance Deadline. The capital and the return are not guaranteed and depend on conditions in the property and financial markets. The amount you receive may be less than the amount that you invested, due to a decline in the value of the SPPICAV's assets, particularly those in the property market, over your investment term. The minimum recommended investment period is eight years.

INVESTMENT MANAGEMENT





month (or -€4.06 per share)

NEWS

14.5%

Periodic

Annual

performance

performance

BNP Paribas Diversipierre

Monthly report as of 31 March 2023

This is an English translation of the original document. In the event of any differences in translations or interpretations, the French version shall prevail and is authoritative.

KEY INDICATORS AS OF 31/03/2023

Net asset value per share at 31/03/2023: Next net asset values per share:

€114.33 14/04/2023 28/04/2023

Dividends paid per share since 01/01/2023:

■ Subscription fee payable to the Fund

(Prospectus maximum: 6%):

3.50%

Exit fees payable to the Fund (Prospectus maximum: none)

None

Management and operating costs (Prospectus maximum: 1.5% incl. tax): 1.20% incl. tax in 2022*

Property corporate

0.44% incl. tax in 2022*

operating charges: Net asset value as of 31/03/2023:

€2,530m

Number of real estate assets: 36 assets (26 of which are fully owned) and 2 non-controlling interests

Financial debt (Prospectus maximum:

40% of the value of property assets): 20.9%

* Fees calculated on the basis of the average net assets for the year.

CONTRIBUTIONS TO THE CHANGE IN THE NET ASSET VALUE OVER THE MONTH, BY ASSET CLASS

These acquisitions aim to strengthen the diversification of the real estate assets of your OPCI.

significant increase in the costs of financing, partially offset by the indexation of rents.

asset will be leased upon delivery in 2025 with a long-term lease.



Target: outer circle

Listed REITs

Covered bonds

31/03/2023: inner circle

Real estate physical assets

Source: BNP Paribas REIM France

Last

quarter

2018

+1.17%

-2.69%

2019

+8.87%

As of 31 March 2023, the net asset value of BNP Paribas Diversipierre stands at €114.33 per share down 3.43% over the

The reinvested dividend performance of BNP Paribas Diversipierre since 1st January 2023 is therefore established at -2.69%.

In March, your OPCI acquired the second building of the logistics platform located near Verona in Italy, with a total area

of nearly 32,000 sqm. The asset is built to the latest market standards. It is located along a north-south axis from the

Nordic countries to southern Italy via Germany. The first building of this asset was delivered and acquired last December.

Your OPCI has also acquired an off plan logistics platform development project located in Donnery (45), France. The 22,000

sqm asset is built to meet the needs of its tenant, an international food-processing company and its adjoining factory. The

Regarding the net asset value per share of your OPCI, the contributions over the period are illustrated in the graph below.

The negative contribution of real estate physical assets is due to the further decline in the overall asset valuations of

European Real Estate, following the first significant drop recorded in December 2022. The main reason for this drop is the

KEY CHARACTERISTICS AS OF 31/03/2023

ISIN code:

FR0011513563

Legal form

SPPICAV

Management company:

BNP Paribas REIM France

Custodian:

BNP Paribas S.A.

Recommended investment period:

8 years

Deadline for receiving orders:

NAV date, before 12.00pm

SEDR. Article 8 The OPCI falls under Article 8 of regulation (EU) 2019/2088, so-called SFDR, of 27 November 2019 on sustainability disclosures in the financial services sector. The investments underlying this financial product do not take into account the European Union's criteria for environmentally sustainable economic activities

Risk and return profile: This OPCI, which is mainly invested in real estate physical assets, has a low risk of capital loss, i.e. a level of 2 (SRI PRIIPs). The risk category associated with this OPCI is not guaranteed and may change over time. The lowest category does not mean that the investment is "risk free". Real estate physical assets are less liquid. In periods of property market stress, the rapid sale of a property asset may result in a loss in value. The indicator does not take into account the risk associated with the use of debt

Lower risk Higher risk

Potentially Potentially lower performance higher performance

Performance =

2014

+0.71%

Since

launch

+25.24%

2015

+7.05%

The methodology for calculating performance is as follows:

DISTRIBUTION OF ASSETS HELD

65.0%

15.9%

6.7%

Past performance is not an indicator of future performance. 2014 performance is calculated over the period from 20 January to 31 December.

SUMMARY OF PERFORMANCE AS OF 31 MARCH 2023

Since

-2.69%

2017

+6.69%

01/01/2023

2016

+4.77%

Net asset value per share at the end of the period + Dividends paid over the period Net asset value per share at the start of the period



Cash and other current assets/

Latest Annualised performance

since 31/12/2014

Annualised performance

over 8 years (2015-2022)

+2.68%

+3.08%

liabilities

NAV

-2.84%

2022

-5.06%

Allocation as a % of total assets held, based on the total net assets.

Last

month

-3.43%

2020

-1.21%

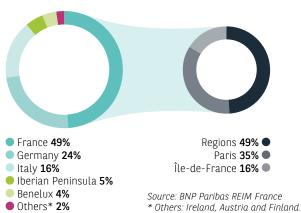
2021

+3.33%





Breakdown of assets as of 31/03/2023 (as a % of the total market value)



As of 31 March 2023, BNP Paribas Diversipierre's real estate physical assets portfolio represents a total value of €2,198m excluding fees and charges.

This real estate portfolio comprises 36 assets (26 of which are fully owned) located accross France and in other countries and 2 non-controlling interests. Of the assets held by BNP Paribas Diversipierre 56% are office premises, 16% are retail, 12% are hotels, 7% are residential, 5% are alternative and 4% are logistics (as a % of the total market value).





Donnery (45), France - Owned at 100% Reminder: Past investments are not indicative of future acquisitions.

TOP 5 LISTED REITS (AS A % OF THE VALUE OF ALL LISTED REITS - EXCLUDING CASH)

PSP SWISS PROPERTY	8.6%	
GECINA	7.0%	
SEGRO	6.9%	
KLÉPIERRE	6.1%	
LAND SECURITIES	5.4%	

Source: BNP Paribas RFIM France

As of 31 March 2023, the exposure to listed REITs is valued €246m (excluding related liquidities).

Listed REITs post a performance of -10.03% over the month and a performance of -2.45% since 1st January 2023.

As of 31 March 2023, 57% of the listed REITs shares in the portfolio are denominated in euros (as a % of the value of all listed REITs - excluding cash).

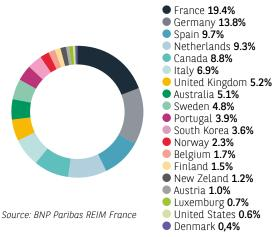
Increases and decreases of the value of listed REITs are linked to the fluctuations of financial markets, among other things.

BREAKDOWN OF COVERED BONDS BY MATURITY DATE AND COUNTRY

(AS A % OF THE VALUE OF ALL COVERED BONDS - EXCLUDING CASH)

As of 31 March 2023, the exposure of covered bonds is valued €170.1m (excluding related liquidities). Covered bonds post a performance of +1.15% over the month and a performance of +0.91% since 1st January 2023.

Breakdown of covered bonds by country (% of the value of all covered bonds - excluding cash)



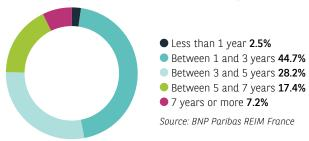
Indicators as of 31 March 2023:

Duration: 3.57 years Yield at maturity: 3.46% Average rating: AA+

The difference between duration and the average maturity of the bonds is mainly due to the hedging instruments in portfolio.

Increases and decreases of the value of fixed income products are linked to fluctuations of financial markets, among other things.

Breakdown of covered bonds by maturity (% of the covered bond by maturity)



More information about the fund at www.reim.bnpparibas.fr/bnp-paribas-diversipierre

This is a non-contractual and non-exhaustive document produced for information purposes by BNP Paribas REIM France. The monthly reports are not reviewed by the statutory auditor. This document does not constitute a recommendation, a solicitation of an offer and/or an offer to purchase, sell or arbitrate units or shares of the fund presented herein. For full details, please refer to the Prospectus, the Articles of Association, the periodic regulatory reports and the KID, which are available on the BNP Paribas REIM France website. Past performance is not an indicator of future performance: the investments, which are subject to market fluctuations, may vary both downwards and upwards.

Any investment involves risks, including a risk of capital loss. The main risks are presented in the KID. References to a prize/label do not prejudge the future results of the fund or the management company

BNP Paribas Diversipierre

SPPICAV authorised under the number SPI20130020 on 26 July 2013 Registered office: 50, cours de l'île Seguin - 92100 Boulogne-Billancourt - France

BNP Paribas Real Estate Investment Management France (BNP Paribas REIM France)

A société anonyme (French public limited company) with capital of €4,309,200 - Registered office: 50, cours de l'île Seguin - 92100 Boulogne-Billancourt - France Nanterre Trade and Companies Register (R.C.S) no. 300 794 278 Management company authorised by the AMF under no. GP-07000031 on 1 July 2007 and authorised to act as a portfolio management company under Directive 2011/61/EU ("AIFM") on 15 April 2014

_ayout: Tintabule – April 2023