

INVESTMENT MANAGEMENT





BNP Paribas Diversipierre

Monthly report as of 30 April 2024

This is an English translation of the original document. In the event of any differences in translations or interpretations, the French version shall prevail and is authoritative

KEY INDICATORS AS OF 30/04/2024⁽¹⁾

Net asset value per share P: €97.08

Net asset value per share C: €97.62

Next net asset values per share: 15/05/2024 31/05/2024

Dividends paid per share P since 01/01/2024:

Dividends paid per share C since 01/01/2024:

Subscription fee payable to the Fund (Prospectus maximum: 6%): 3.50%

Exit fees payable to the Fund (Prospectus maximum: none): None

Management and operating costs (Prospectus maximum: 1.5% incl. tax): 1.27% incl. tax in 2023**

Property corporate operating charges: 0.77% incl. tax in 2023**

Net asset value of the fund: €1.678m

Net asset value (share P): €1.676m

Net asset value (share C): €2.3m

Number of real estate assets: 35 assets (25 of which are fully owned) and 2 non-controlling interests

Financial debt (Prospectus maximum: 30.2% 40% of the value of property assets):

** Fees calculated on the basis of the average net assets for the year.

NEWS

As of 30 April 2024:

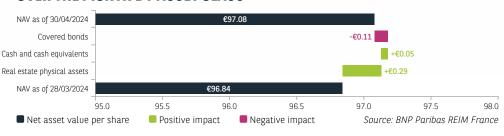
- For share "P", the net asset value was €97.08 per share, up 0.25% over the month (i.e. +€0.24/share). The performance, with reinvested dividends, of the share "P" since 1st January 2024 is -3.43%*.
- For share "C", the net asset value was €97.62 per share, up 0.29% over the month (i.e. +€0.28/share). The performance, with reinvested dividends, of the share "C" since 1st January 2024 is -3.29%*.

The contributions to performance over the period are illustrated in the charts below.

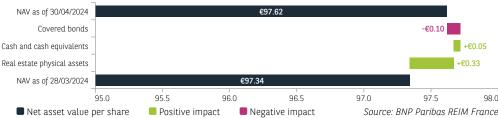
In April, your OPCI finalised the sale of its stake in the Algarve Shopping centre located in Albufeira, in the south of Portugal. This stake, representing 30% of the commercial complex with a total surface area of 58,400 sqm, had been held by the OPCI since 2019. This sale allows the OPCI to rebuild its liquidity without generating losses on this shareholding.

* Past performance, references to an award/label are not indicative of the future performance of the fund or the Fund Manager.

CONTRIBUTIONS TO THE CHANGE IN THE NET ASSET VALUE - SHARE P **OVER THE MONTH BY ASSET CLASS**



CONTRIBUTIONS TO THE CHANGE IN THE NET ASSET VALUE - SHARE C **OVER THE MONTH BY ASSET CLASS**



DISTRIBUTION OF ASSETS HELD



KEY CHARACTERISTICS AS OF 30/04/2024

ISIN code share P: FR0011513563 ISIN code share C: FR001400GPG1

Legal form: **SPPICAV**

Management

company: **BNP Paribas REIM France**

Custodian: **BNP Paribas**

Recommended investment period: 8 years

Deadline for

receiving orders: NAV date, before 12.00pm

■ SFDR⁽¹⁾: Article 8

Risk and return profile⁽¹⁾:

Higher risk Lower risk Potentially Potentially lower performance higher performance

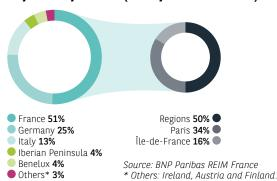
SUMMARY OF PERFORMANCE AS OF 30 APRIL 2024

	Since launch	Since 01/01/2024	Last quarter	Last month	Latest NAV	Annualised performance since 31/12/2014
Share P	+9.81%	-3.43%	-3.65%	+0.25%	+0.12%	+0.93%
Share C	-13.55%	-3.29%	-3.55%	+0.29%	+0.14%	-

Past performance is not an indicator of future performance

PHYSICAL REAL ESTATE ASSETS

akdown of assets as of 30/04/2024 (as a % of the total market value)



As of 30 April 2024, BNP Paribas Diversipierre's physical real estate portfolio represents a total asset value of €1,788m, excluding duties and fees.

This portfolio consists of 35 assets (including 25 fully owned) spread over France and abroad and 2 uncontrolled shareholdings.

BNP Paribas Diversipierre holds 55% of office assets, 14% of retail assets, 14% of hotel assets, 10% of residential assets, 6% of alternative assets and 2% of logistics assets (as a % of total market value)** ** Due to percentage roundings, the sum does not necessarily equal 100%.





BNP Paribas Real Estate

Tribequa, Bordeaux (33) - Owned at 100 %

Reminder: Past investments are not indicative of future acquisitions

LISTED REITS

As a reminder, as of 30 April 2024, your OPCI is no longer exposed to listed REITs due to the sales made during 2023

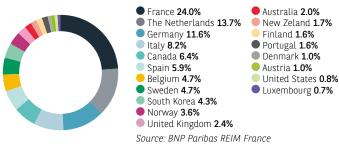
Increases and decreases of the value of listed REITs are linked to the fluctuations of financial markets, among other things.

BREAKDOWN OF COVERED BONDS BY MATURITY DATE AND COUNTRY

(AS A % OF THE VALUE OF ALL COVERED BONDS - EXCLUDING CASH)

As of 30 April 2024, the exposure to covered bonds was valued at €176.8m (excluding related cash). Covered bonds posted a performance of -0.93% over the month and a performance of -0.82% since 1st January 2024.

Breakdown of covered bonds by country* (% of the value of all covered bonds - excluding cash)

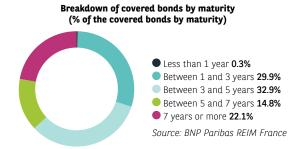


* Due to percentage roundings, the sum does not necessarily equal 100%.

Indicators as of 30 April 2024: Duration: 4.4 years

Yield at maturity: 3.45% Average rating: AA+

Increases and decreases of the value of fixed income products are linked to fluctuations of financial markets, among other things.



BNP Paribas Diversipierre

SPPICAV authorised under the number SPI20130020 on 26 July 2013 Registered office: 50, cours de l'île Seguin - 92100 Boulogne-Billancourt - France

BNP Paribas Real Estate Investment Management France (BNP Paribas REIM France)

A société anonyme (French public limited company) with capital of €4,309,200 - Registered office: 50, cours de l'île Seguin - 92100 Boulogne-Billancourt - France Nanterre Trade and Companies Register (R.C.S) no. 300 794 278 Management company authorised by the AMF under no. GP-07000031 on 1 July 2007 and authorised to act as a portfolio management company under Directive 2011/61/EU ("AIFM") on 15 April 2014

More information about the fund at www.reim.bnpparibas.fr/bnp-paribas-diversipierre

(1) Disclaimer

This is a non-contractual and non-exhaustive document produced for information purposes by BNP Paribas REIM France. The monthly reports are not reviewed by the statutory auditor. This document does not constitute a recommendation, a solicitation of an offer and/or an offer to purchase, sell or arbitrate units or shares of the fund presented herein. For full details, please refer to the Prospectus, the Articles of Association, the periodic regulatory reports and the KID, which are available on the BNP Paribas REIM France website.

Past performance is not an indicator of future performance: the investments, which are subject to market fluctuations, may vary both downwards and upwards.

Any investment involves risks, including a risk of capital loss. The main risks are presented in the KID. References to a prize/label do not prejudge the future results of the fund or the management company. The OPCI falls under Article 8 of regulation (EU) 2019/2088, so-called SFDR, of 27 November 2019 on sustainability disclosures in the financial services sector. The investments underlying this financial product do not take into account the European Union's criteria for environmentally sustainable economic activities.

This OPCI, which is mainly invested in real estate physical assets, has a low risk of capital loss, i.e. a level of 2 (SRI PRIIPs). The risk category associated with this OPCI is not guaranteed and may change over time. The lowest category does not mean that the investment is "risk free". Real estate physical assets are less liquid. In periods of property market stress, the rapid sale of a property asset may result in a loss in value. The indicator does not take into account the risk associated with the use of debt

The SPPICAV owns real estate physical assets, directly and/or indirectly, requiring timescales for sale that will depend upon the state of the property market.

The capital and the return are not guaranteed and depend on conditions in the property and financial markets. The amount you receive may be less than the amount that you invested, due to a decline in the value of the SPPICAV's assets, particularly those in the property market, over your investment term. The minimum recommended investment period is 8 years